2022-23 Texas Academic Performance Report (TAPR)

District Name: GALENA PARK ISD

Campus Name: GALENA PARK ISD CAREER AND TECHNICAL ECHS

Campus Number: 101910030





Texas Education Agency 2022-23 STAAR Performance (TAPR) GALENA PARK ISD CAREER AND TECHNICAL ECHS (101910030) - GALENA PARK ISD - HARRIS COUNTY

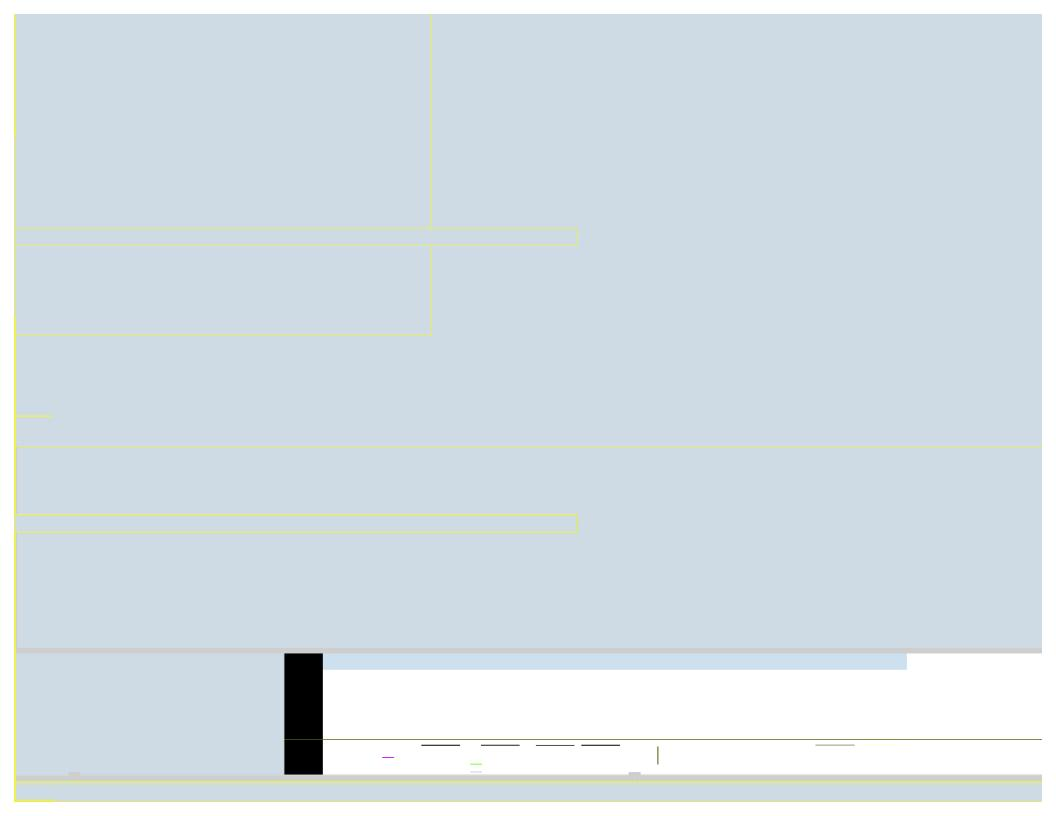
GALLINAT ARRA 13D C	WEEK AND TECHNIONE EC	CH3 (101710030) - GALLINA I	Auto Court	
School Year State District Car	African pus American Hispanic Wł	American Pacific nite Indian Asian Islander	Two or More Races	

Texas Education Agency









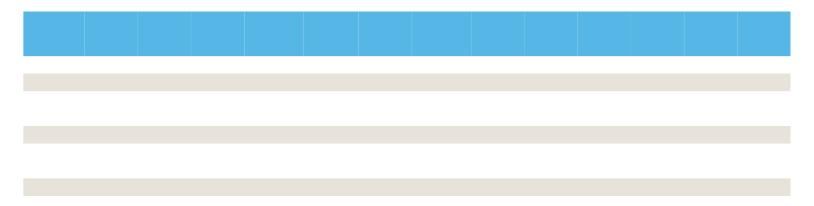
Texas Education Agency 2022-23 Attendance, Graduation, and Dropout Rates (TAPR) GALENA PARK ISD CAREER AND TECHNICAL ECHS (101910030) - GALENA PARK ISD - HARRIS COUNTY

				African rican	Hispanic		American Indian		Pacific Islander		Special Ed	Econ Disadv	EB/EL
Class of 2022	84.3%	84.6%	100.0%	100.0%	100.0%	*	*	*	-	-	*	100.0%	*
				-	-	-	-	-	-	-	-	-	-
RHSP/DAP/FHSP-E/FHS	SP-DLA	Gradua	tes (Long	gitudinal R	ate)								
Class of 2022	88.0%	90.4%	100.0%	100.0%	100.0%	*	*	*	-	-	*	100.0%	*
Class of 2021	85 7%	90 7%	_	-	-	-	-	-	-	-	-	-	-
11110175711 014444100	,	nato,											
2021-22	23.6%	*	-	-	-	-	-	-	-	-	-	-	-
2020-21	43.8%	9.1%	-	-	-	-	-	-	-	-	-	-	-
FHSP-E Graduates (An	nual Ra	te)											
2021-22	3.9%	5.6%	0.0%	0.0%	,0.0%	0.0%	*	*	-	-	*	0.0%	*
2020-21	3.8%	5.0%	0.0%	<u>0</u>)%0.0%	*	-	*	_	-	*	0.0%	0.0%

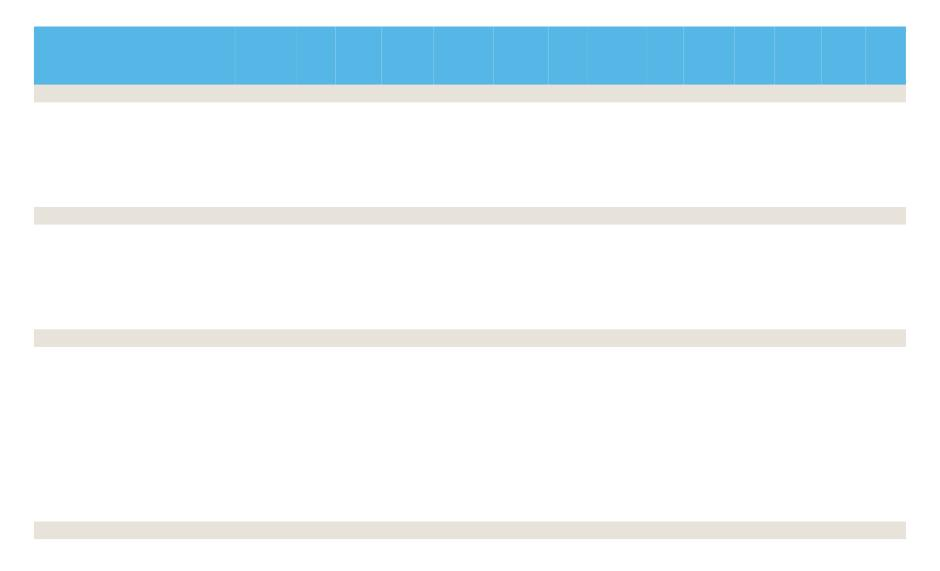
Texas Education Agency 2022-23 College, Career, and Military Readiness (CCMR) (TAPR) GALENA PARK ISD CAREER AND TECHNICAL ECHS (101910030) - GALENA PARK ISD - HARRIS COUNTY

										Two or			
Academic				African			American		Pacific	More	Special	Econ	
Year	State	District	Campus	American	Hispanic	White	Indian	Asian	Islander	Races	Ed	Disadv	EB/EL
							nd Military						
0 11 0						es (Stude	nt Achieve	ment)					
College, Ca		J	J .										
2021-22	70.0%	81.5%	100.0%	100.0%	100.0%	100.0%	*	*	-	-	*	100.0%	*
2020-21	65.2%	81.3%	99.0%	100.0%	98.8%	*	-	*	-	-	*	98.8%	100.0%
						College Gradu							
College Re	ady (Ann	ual Gradi	uates)										
2021-22	52.9%	68.9%	100.0%	100.0%	100.0%	100.0%	*	*	-	-	*	100.0%	*
2020-21	52.7%	70.4%	99.0%	100.0%	98.8%	*	-	*	-	-	*	98.8%	100.0%
TSI Criteria	Graduat	tes in Eng	glish€Lang	uageŧArts	(Annual C	Graduates	s)						
2021-22	57.1%	65.8%	61.1%	100.0%	57.5%	60.0%	*	*	-	-	*	59.3%	*
2020-21	56.1%	83.2%	57.3%	41.7%	61.0%	*	-	*	-	-	*	56.0%	16.7%
TSI Criteria	Graduat	tes in Mat	hematics	(Annual G	raduates)								
2021-22	48.2%	69.2%	70.5%	66.7%	70.0%	60.0%	*	*	-	-	*	75.3%	*
2020-21	45.7%	63.6%	65.6%	66.7%	65.9%	*	-	*	-	-	*	66.7%	66.7%
TSI Criteria	Graduat	tes in Bot	h{Subject	s (Annual	Graduates	s)							
2021-22	42.2%	52.9%	44.2%	66.7%	40.0%	60.0%	*	*	-	-	*	46.9%	*
2020-21	40.4%	57.1%	40.6%	25.0%	43.9%	*	-	*	-	-	*	39.3%	16.7%
AP / IB Met	Criteria	in Any Su	ubject (An	nual Gradi	uates)								
2021-22	20.5%	12.7%	3.2%	0.0%	3.8%	0.0%	*	*	-	-	*	2.5%	*
2020-21	21.3%	12.4%	10.4%	0.0%	12.2%	*	-	*	-	-	*	11.9%	16.7%
Associate I	Degree (A	Annual Gr	aduates)										
2021-22	2.4%	2.2%	27.4%	66.7%	23.8%	20.0%	*	*	-	-	*	25.9%	*
2020-21	2.6%	2.1%	28.1%	16.7%	30.5%	*	-	*	-	-	*	28.6%	0.0%
Dual Cours	se Credits	s in			in								

Texas Education Agency 2022-23 College, Career, and Military Readiness (CCMR) (TAPR)



Texas Education Agency 2022-23 CCMR-Related Indicators (TAPR)



Texas Education Agency 2022-23 CCMR-Related Indicators (TAPR) GALENA PARK ISD CAREER AND TECHNICAL ECHS (101910030) - GALENA PARK ISD - HARRIS COUNTY

	Academic Year		District	Campus	African American	Hispanic		American Indian		Pacific Islander		Special Ed	Econ Disadv	EB/EL
Social Studies	2022	41.9%	17.6%	-	-	-	-	-	-	-	-	-	-	-
	2021	42.2%	26.0%	-	-	-	-	-	-	-	-	-	-	-
SAT/ACT{Results (Annual Graduat	es)													
Tested	2021-22	71.5%	37.9%	65.3%	100.0%	61.3%	20.0%	*	*	-	-	*	61.7%	*
	2020-21	70.8%	38.2%	61.5%	41.7%	63.4%	*	-	*	-	-	*	61.9%	33.3%
At/Above€Criterion for All Examinees	2021-22	32.1%	13.6%	9.79′	0.00/	8.2%	*	*	*	-	-	*	8.0%	*
	2020-21	32.9%	11.7%	10.2%	0.070	11.5%	*	-	*	-	-	-	5.8%	*
Average (SAT (Score (Annual Gradu	iates)													
All Subjects	2021-22	1001	1062											

Texas Education Agency 2022-23 Student Information (TAPR) GALENA PARK ISD CAREER AND TECHNICAL ECHS (101910030) - GALENA PARK ISD - HARRIS COUNTY

Membership	Enrollment

Texas Education Agency 2022-23 Staff Information (TAPR) GALENA PARK ISD CAREER AND TECHNICAL ECHS (101910030) - GALENA PARK ISD - HARRIS COUNTY

	Campus			
Staff Information	Count/Average	Percent	District	State
Total Staff	19.0	100.0%	100.0%	100.0%
Professional Staff:	19.0	100.0%	60.0%	64.1%
Teachers	15.0	78.9%	43.0%	48.7%
Professional Support	2.0	10.5%	12.7%	10.9%
Campus Administration (School Leadership)	2.0	10.5%	2.6%	3.3%
Educational Aides:	0.0	0.0%	9.0%	11.3%

Texas Education Agency 2022-23 Staff Information (TAPR)

Texas Education Agency 2022-23 Staff Information (TAPR) GALENA PARK ISD CAREER AND TECHNICAL ECHS (101910030) - GALENA PARK ISD - HARRIS COUNTY

- Indicates there is no data for the item.
- * Indicates results are masked due to small numbers.
- ** When only one student disability or assessment group is masked, then the second smallest student disability or assessment group is masked regardless of size.

 n/a Indicates data reporting is not applicable for this group.
- ? Indicates that the data for this item were statistically improbable or were reported outside a reasonable range.

Link to: PEIMS Financial Standard Reports 2021-22 Financial Actual Report

(To open link in a new window, press the "Ctrl" key and click on the link.)